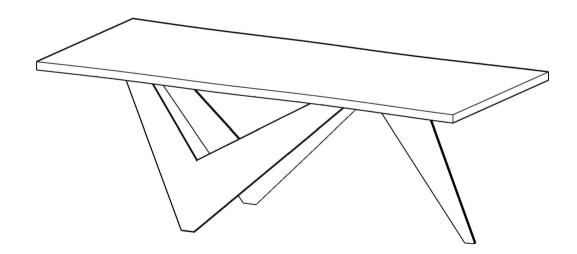


ASSEMBLY INSTRUCTIONS.

BIRD DINING TABLE VE-1068-24



THANK YOU FOR YOUR PURCHASE!

PARTS AND HARDWARE.

PARTS LIST

| NO. | DESCRIPTION | IMAGE | Q'TY |
|-----|-------------|-------|------|
| P1 | TABLE TOP | | 1 |
| P2 | METAL BASE | | 2 |
| P3 | METAL BASE | | 1 |

HARDWARES LIST

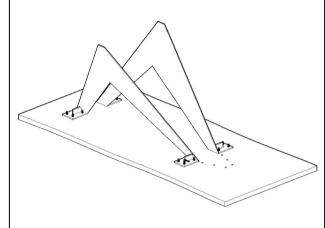
| NO. | DESCRIPTION | IMAGE | Q'TY |
|-----|-------------|-------|------|
| H1 | ALLEN BOLT | | 22 |
| H2 | WASHER | | 22 |
| НЗ | ALLEN KEY | | 1 |

NOTES.

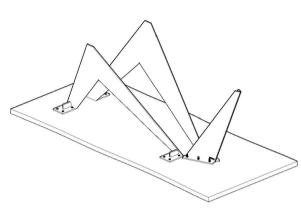
Thank you for purchasing this quality product! Be sure to check all packing material carefully for small part that may have come loose inside the carton during shipping.

CAUTION: The item is heavy, assembly should be performed by two people.

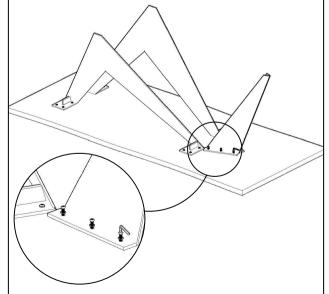








STEP 3.



STEP 4.

